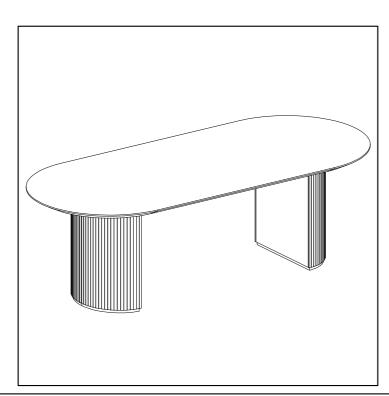
WORLD MARKET.

Assembly Instructions

Russo Fluted Dining Table SKU - 608135



THANK YOU FOR YOUR PURCHASE. IF YOU HAVE ANY QUESTIONS PERTAINING TO THE ASSEMBLY OF THIS FURNITURE PIECE, PLEASE CONTACT THE NEAREST WORLD MARKET STORE. IF YOU ARE NOT NEAR A STORE, PLEASE CALL OUR CUSTOMER SERVICE CALL CENTER TOLL FREE AT 877- 967- 5362 FOR ASSISTANCE.

> All products sold at World Market are not for commercial use and are intended for residential use only.

Component List

	^		
LABEL		DESCRIPTION	QTY
Α		Table Top	1
В		Leg frame	2

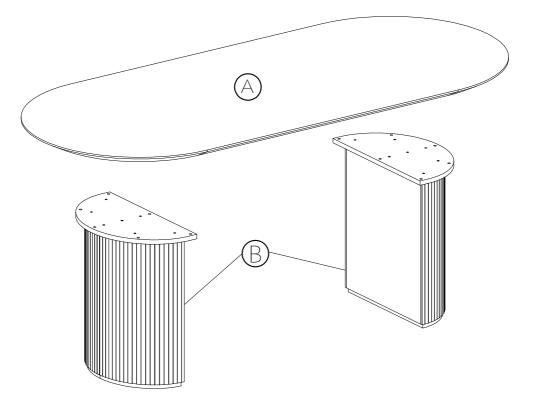
Hardware List

LABEL	DESCRIPTION	QTY
H-1	Dowel Ø10x30mm	2
H-2	Allen Bolt M8x40mm	12
H-3	Spring Washer M8 x 14mm	12
H-4	Flat Washer M8 x 20mm	12

Tool List					
LABEL		DESCRIPTION	QTY		
T-1		Allen Key M4 x 30 x 110mm	1		

Assembly Preparation

Before Beginning:



- Unpack all hardware bags and components to ensure you have all parts.
 - Read instructions, cover to cover.
 - Have 2 adults on hand for assembly.
- $\langle \rangle$
- Do not assemble on flooring or carpet.
- A
- Assemble on a clean non-marring surface (packing foam).
- \bigcirc
- Save all packaging until finished.

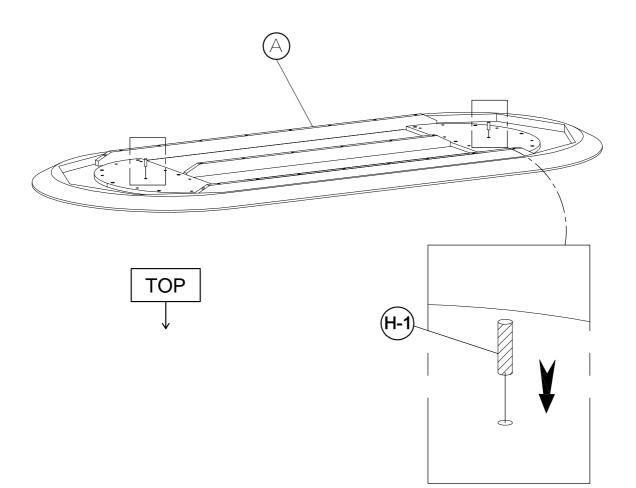


 In case of missing parts, please contact your nearest World Market store or call our customer sevice call center at call 1-877-967-5362.



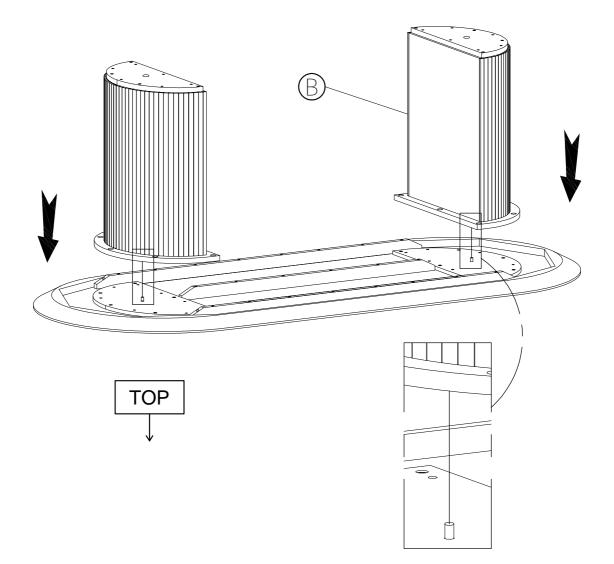
Step 1:

Dowel x 2



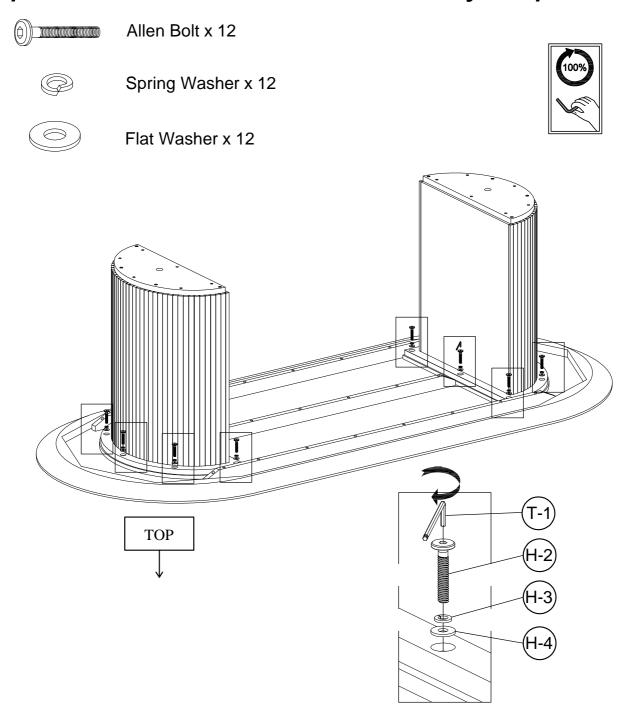
Attached the Dowel (H-1) to the Table Top (A).

Step 2: It is recommended to have a second person assist with this assembly step.



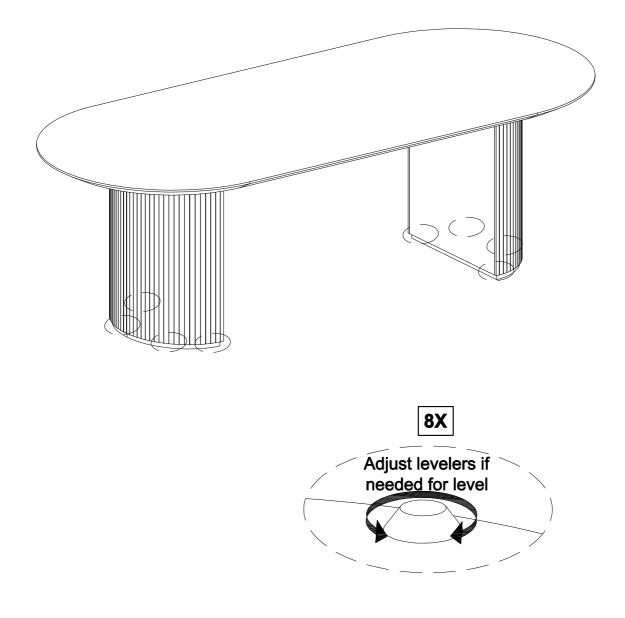
Using a second person to assist you, place Table Top (A) upside down on a clean, non-marring surface as shown. Align the Leg Frame (B) with the corresponding holes.

Step 3: It is recommended to have a second person assist with this assembly step.



Secure Table Top (A) to the Leg Frame (B) using Allen Bolts (H-2), Spring Washers (H-3) and Flat Washers (H-4), stacking the hardware in the order shown. Engage all bolts by hand but do not fully tighten them yet. Once all hardware are installed, securely tighten all hardware using Allen Key (T-1).

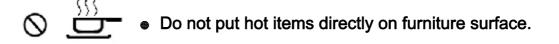
Step 4:

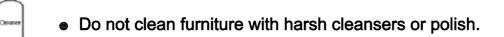


Using a second person to assist you, carefully turn the assembly upright and place it in the desired location. Ensure that all bolts have been fully tightened and that the legs rest evenly on the floor surface. The Russo Fluted Dining Table assembly is now complete and the product is ready to use.

NOTE: Check that all bolts remained fully tightened every 3 months to ensure stability.

Care & Maintenance







Do not place furniture near heating or cooling vents.



• Do not write on furniture without a padded barrier to protect the surface.



Do not place furniture outside. For indoor use only.



• All products sold at World Market are not for commercial use and are intended for residential use only.



• Dust and pick-up spills using a clean, non-colored, lint-free, dry cloth.

WORLD MARKET. LIMITED ONE-YEAR WARRANTY – Indoor Furniture

For your customer satisfaction, this product carries a LIMITED ONE-YEAR WARRANTY from the date of purchase. This limited warranty only applies to World Market brand furniture, and not to other furniture brands sold on World Market's website.

Where applicable, the limited warranty provides coverage for:

- Manufacturing, Material and Workmanship Defects: Includes defects related to core frame/structure substrates (wood and metal); cracking, splitting, or complete breakage of hardwood, plywood or medium density fiberboard (MDF); cracking, splitting or lifting of wood veneer or laminated top surfaces caused by process failure; broken welds or improperly coated metal frame components (powder coating or painted); fabric or leather material defects including tears, misprints, fraying, crease marks, skip stitches or open seams; support webbing material and sinuous spring defects or damage, including method of attachment to frame; and other component failures that are a direct result of manufacturing or workmanship defects.
- Cushions & Cushions with Enclosed Steel Pocket Coils: Failed or ruptured steel pocket coils enclosed inside of seat cushions, or loss of resiliency from a material breakdown of foam or fiber filling, which should not be confused with softening or settling during normal use.
- 3. **Leather:** Splitting or cracking of leather material. NOTE: The warranty does <u>NOT</u> cover natural hide markings, variations in the leather color or grain due to the authentic natural properties of processed cowhide leather.
- 4. **Bonded Leather or Bi-cast Leather:** Separation of the polyurethane coating, peeling or cracking of the inner layer or at the bonded seam edges (bi-cast straps).
- 5. Furniture Components (Hardware & Mechanisms): Includes defects to pre-installed components or hardware provided to the customer for assembly such as office chair hydraulic lifts, lift mechanisms, metal bases and casters, swivel plate mechanisms; for drawers, metal glides, handles/knobs; for doors, hinges, magnetic latches; and other components such as bent or stripped threaded leg posts and adjustable levelers. For missing, damaged, corroded, or misplaced hardware components such as bolts or washers, please contact Customer Service at: 877-967-5362.

This LIMITED ONE-YEAR WARRANTY does NOT cover:

- 1. Damage due to mishandling during transportation from store or transportation without original protective packaging.
- 2. Abuse, negligence (product misuse) or wear and tear that may result in or from:
 - a. Wood & Veneer: Mishandling, exposure to moisture, peeling or discoloration caused by exposure to moisture or excessive sunlight, heat; splintered, dented or nicked panels, legs or component edges or paint/finish blemishes; or treatment with corrosive chemicals (dyes, inks, paints or harsh cleaning products).
 - b. Fabric & Leather (Including Bonded or Bi-Cast Leathers): cuts, punctures, tears, burns, pet damage, or treatment with corrosive chemicals (dyes, inks, paints or harsh cleaning products), exposure to direct sunlight, fire, high heat, water, or any bright light source (natural or artificial) that may cause splitting, peeling or flaking with time.
 - c. **Foam (Cushions):** Flattening, relaxing or settling/softening of foam components that comes with normal use.
 - d. **Hardware Components:** improper installation or misuse/substitution of hardware components not defined in the Assembly Instructions for the product (if applicable)
- 3. Damage due to environmental exposure to direct sunlight, fire, high heat, water or extreme humidity, any bright light source (natural or artificial), or any environment that the product is not intended for.
- 4. This warranty is applicable for indoor furniture products purchased for residential use only.

For additional information on returns, please visit: <u>https://www.worldmarket.com/category/customer-service/returns.do</u>

All products sold at World Market are NOT FOR COMMERCIAL USE and are intended for residential use only. Products purchased for commercial use will VOID <u>all</u> warranty provisions as listed above.

Any claims under this LIMITED ONE-YEAR WARRANTY are valid and applicable only as to the original purchaser and must be accompanied by proof of purchase. Warranty claims should be submitted to a World Market store or through World Market Customer Service Call Center, Toll Free at 877-967-5362.

For valid warranty claims, World Market will repair or replace the product, or offer a full or partial credit, in the sole discretion of World Market. This LIMITED ONE-YEAR WARRANTY gives you specific legal rights and you may also have other rights which vary from state to state.